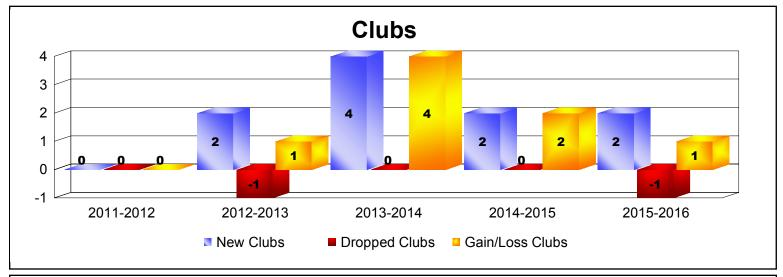
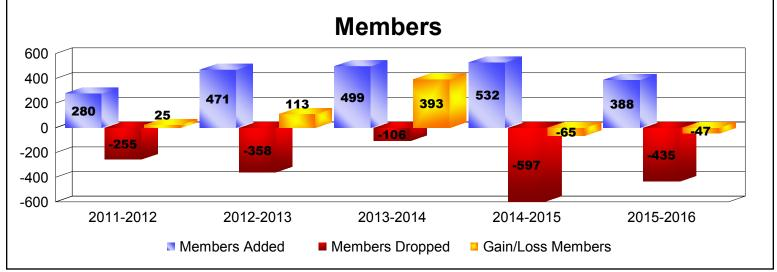
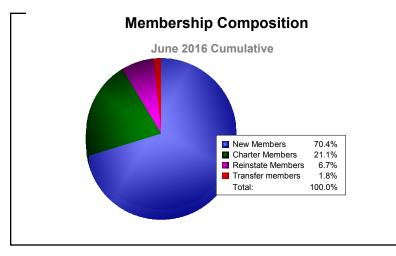
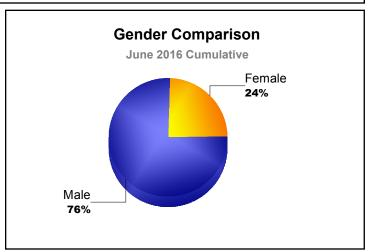
District 300B2 As of June 2016 Cumulative

Year	New Clubs	Dropped Clubs	Gain/ Loss Clubs	New Members	Charter Members	Reinstate Members	Transfer Members	Total Member Added	Total Members Dropped	Gain/ Loss Members
2011-2012	0	0	0	260	0	14	6	280	-255	25
2012-2013	2	-1	1	356	84	29	2	471	-358	113
2013-2014	4	0	4	286	192	18	3	499	-106	393
2014-2015	2	0	2	395	69	59	9	532	-597	-65
2015-2016	2	-1	1	273	82	26	7	388	-435	-47
Average	2	0	2	314	85	29	5	434	-350	84









MBR0065 Page 1 of 1 9/15/2016 10:43:08AM